Hate/Bias Response Program

2017-18 Annual Review

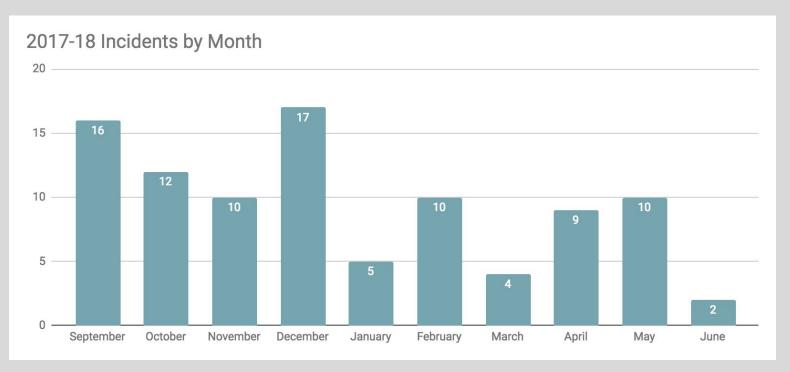


95 total reports received:

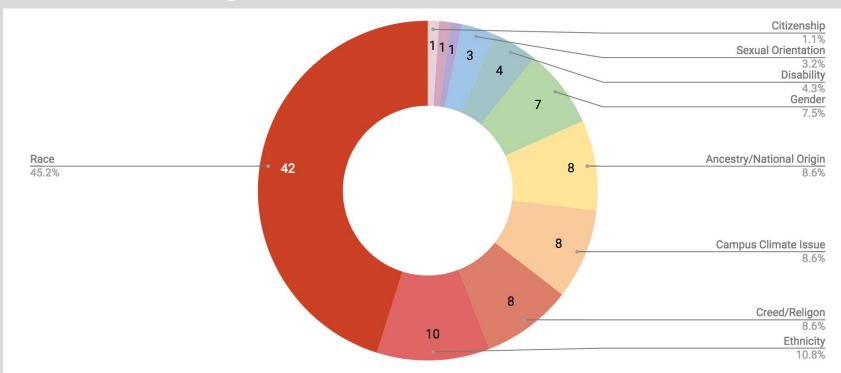
- 55 during fall quarter
- 19 during winter quarter
- 21 during spring quarter

Compared to 151 reports received during 2016-17 academic year.

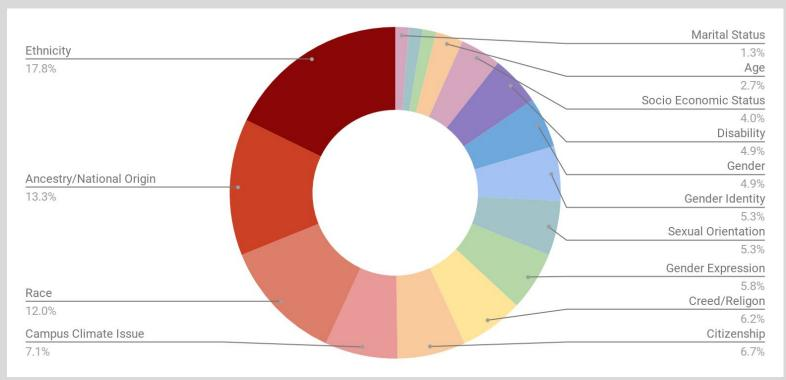
2017-18 monthly data overview



Primary category of bias



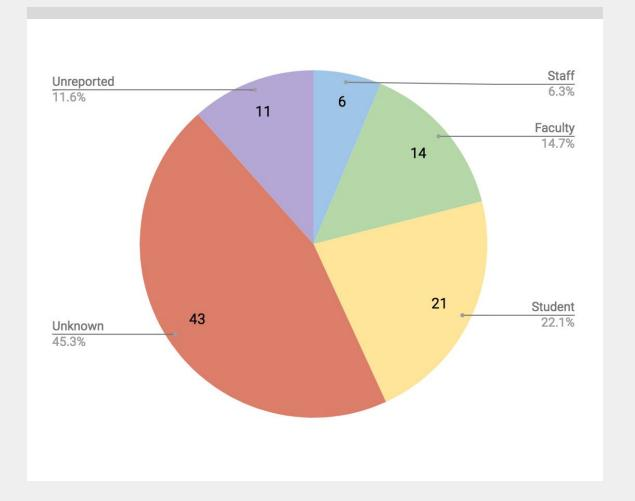
Additional categories of bias





- 14 incidents reported between student(s) and faculty
- 6 incidents reported between student(s) and staff
- 21 incidents reported between student(s) and student
- 43 incidents reported between student(s) and unknown affiliate(s)
- 11 incidents did not state who was involved

Who was the alleged perpetrator of hate/bias incidents?



Locations of Bias Incident

19% of incidents (18) reported happened on campus grounds (non-specific). The remaining 81% of reports occurred:

