Hate/Bias Response Program

Fall 2020/Winter 2021

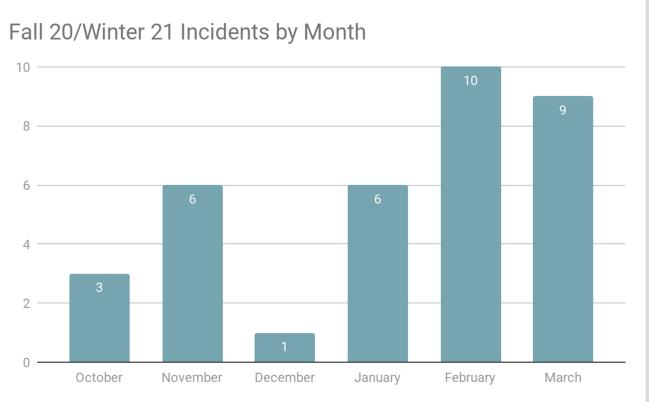


Data Overview

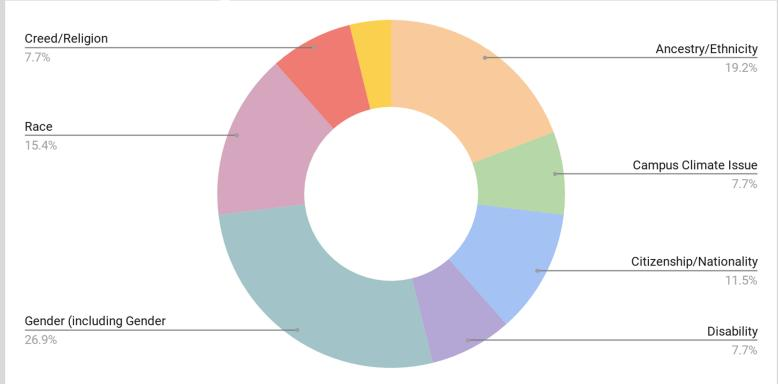
35 total reports received:

- 10 during fall quarter
- 25 during winter quarter

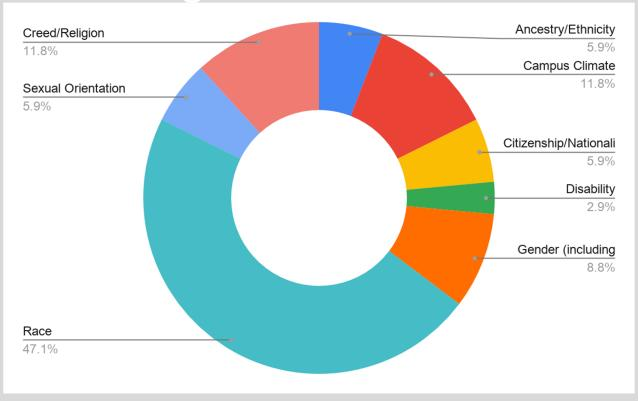
2019-20 monthly data overview



Primary category of bias



Additional categories of bias

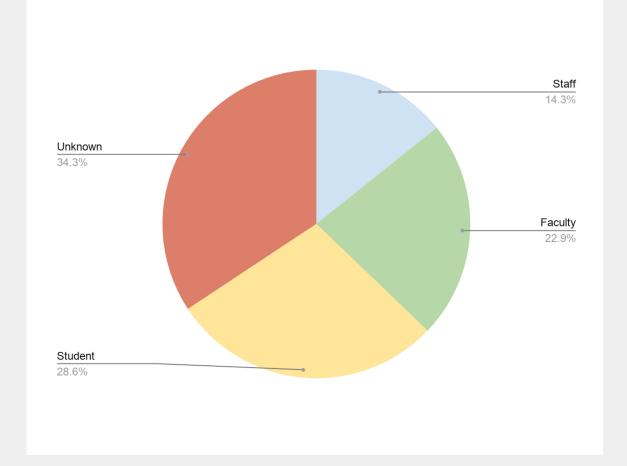




Who was involved?

- 8 incidents reported between student(s) and faculty
- 5 incidents reported between student(s) and staff
- 10 incidents reported between student(s) and student
- 12 incidents reported between student(s) and unknown affiliate(s)

Who was the alleged perpetrator of hate/bias incidents?



Locations of Bias Incident

9% of incidents (3) reported happened on campus grounds (non-specific). The remaining 91% of reports occurred:

